

CRPs application - Online submission

guidelines



Table of Contents

1	Create an account in the ICGEB Service Gateway	2
2	How to submit your application	4
3	How to fill-in the sections of the on-line form	5
	Section 1 – Preliminary information	5
	Section 2 – Type	6
	Section 3 – Principal Investigator	7
	Section 4 – Institution	10
	Section 5 – Project	12
	Section 6 – Budget	17
	Section 7 – Referees	18
	Section 8 – Conflict of Interest	19
	Section 9 – Confirmation	20
	Section 10 – Attachments	21

1) Create an account in the ICGEB Service Gateway

The first essential step is to create an account in the ICGEB Service Gateway (ISG) at the following link: <u>https://isg.icgeb.org/auth/login.</u>

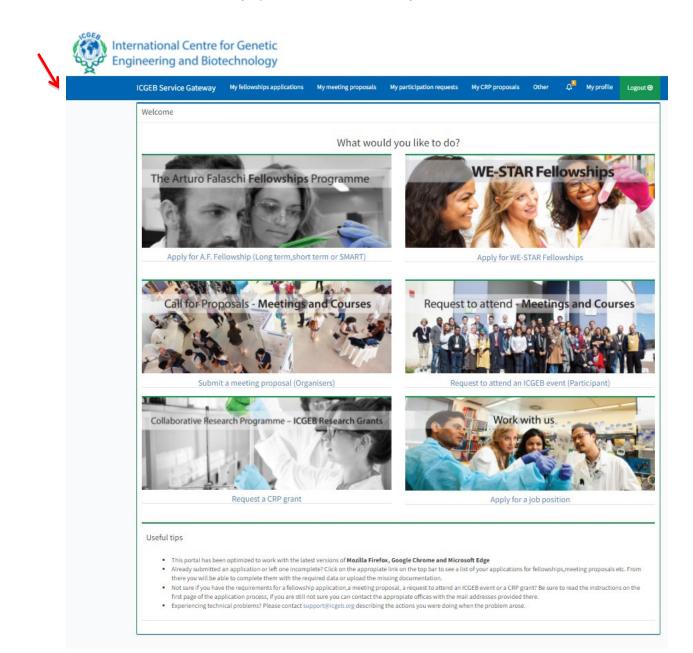
ICGEB Se	ervice Gateway
	What is this portal?
Please login with the email and password you used for registration.	The ICGEB Service Gateway is the web portal that allows external users to interact with the ICGEB.
Email:	By creating an account and signing in you will be able to apply for Fellowships, CRPs, Meetings and Courses or for a job position. Please access the ICGEB Service Gateway by using the e-mail and
Password	password you used for registration.
	If you encounter any problems during login, please ensure you create an account.
Login	If you don't rember your password, you can reset it by clicking the I forgot my password link. For problems during the registration phase please contact
I forgot my password.	support@icgeb.org.
	Don't have an account?
	Sign Up

Click on "Sign up" to create a new account by filling-in the **Registration form**. Please remember to tick the authorisation related to the Data Protection Policy.

International Centre for Genetic Engineering and Biotechnology	
Registration form	as in all official documents (letter of awards, letter in support of visa, etc.) your firt name and
First name:	Data protection policy
Family name:	The data provided by navigating this portal and by completing the application form(s), including your personal data (i.e. name, sumame, address, telephone number and e-mail address) will be stored in ICGEB database and may be also used for statistical purposes, without disclosing personal information and will not be published for general access.
Gender:	Data transfer and/or disclosure will be made for the sole purpose of completing the application process. You hereby authorize and consent to us the collection and processing for the purposes indicated above. If you do not consent or subsequently withdraw your consent, ICGEB will not be able to fulfill its obligations.
Birth date:	However, you can withdraw your consent by writing an email to: support@icgeb.org
Nationality:	I authorize the collection and process of my data.
Email	
Password	
Register	

Please check that your name and surname are correctly indicated (they must match your passport or any other official identification document) because they will appear in all the documents of your applications (i.e., contract, etc.).

By creating an account and signing in, you will be able to apply for Fellowships, CRP, Meetings and Courses, and to manage your applications through the top-bar menu:



2) How to submit your application

To apply for a CRP, please click on "Request a CRP grant".



The platform for submission allows you to save your data anytime you wish before sending the full application. Therefore, you can prepare your application during several days, with no need to connect to the portal and complete the submission all in one go.

The application process is divided in 10 steps, and each step requires you to enter some mandatory data. Once you fill in all the required data, press the **"Next"** button to proceed. You can return to the previous step by clicking the **"Back"** button.


For your advance information, the mandatory documents to be uploaded with your application are the following:

- Confirmation by the Institute (IMPORTANT NOTE: This is an essential document for the application, which you need to <u>download manually</u> right after completing section 4 "Institution" and upload it, duly signed, together with all the other mandatory attachments)
- Ethical approval (if applicable)
- Resubmission (if applicable)
- Letter(s) confirming the collaboration with your group for the proposal (if applicable)

3) How to fill-in the sections of the on-line form

Please find here below an overview of the sections of the online forms with relevant info requested.

Section 1 – Preliminary information



Please read this introductory part carefully before proceeding.

Section 2 – Type

RP Submission	
Preliminary 2 Type 3 P.I. 4 Institu	5 Project 6 Budget 7 Refere 8 C.o.I 9 Confirm
Project type	
Please indicate your project's title	
Project title *	
Please select the type of grant you wish to submit (Standard or Early Career Grant)	Please select the duration of the research grant project you are submitting
Type of grant *	Duration in years *
Please select the field of the application	Field of application.
Field of the application macro area *	Field of application *
Technologies and expertise (select up to 3)	
Technologies and expertise *	•
Please choose the Member State of the Institute for which you are requesting funds.	
Member State *	
Please select a valid member country.	
Back Next	Save

Please note that all the fields of this section are mandatory.

Regarding the type of grant, you can choose between "**Standard**" or "**Early career**". In order to apply for this latter category, all of the following 4 conditions are to be met:

- the applicant must **not** be over 40 years old at the time of application
- the applicant must have an outstanding track record
- the applicant must have spent at least 2 years abroad, and
- the applicant must have returned to an ICGEB Member State (except Italy) to establish his/her own independent laboratory no more than 2 years before the application.

The duration of the project can be for 3 years as a maximum. Shorter periods are also accepted: 1 year or 2 years but no half year.

Information on the "field of application" as well as on "technologies and expertise" are requested only for statistical purposes.

Section 3 – Principal Investigator

P Submission	
🖉 Preliminary — 🖉 Type — 3 P.I. — 4 Institu 5	Project 6 Budget 7 Refere 8 C.o.I 9 Confirm
Principal investigator data	
P.I. Surname and Name C Surname and name *	
P.I.Nationality	P.I.Gender
	Male
P.I. Birth Date	PI Title (Dr., Prof., other/please specify)
	Title *
Current position	
Current position *	
The Principal Investigator must be an employee of the Institution receiving the grant. Institute Name	
Institute name *	
Institute full address*	
Specify the full address of your institute	4
Institute member state	
Institute member state *	
Please select a valid member country. Contact telephone	Conctact fax
Phone *	Fax
Contact e-mail Email *	
Have you received previous financial support from ICGEB?*	
Yes	~
Please indicate if you have received previous financial support from ICGEB by selecting the type of support you received*. Predoc Long Term Fellowship Postdoc Long Term Fellowship Predoc Short Term Fellowship Postdoc Short Term Fellowship SMART Fellowship CRP Research Grant ICGEB Meeting/Course Please select at least one option.	Please indicate the Ref no. of the course/Fellowship/CRP you received (for multiple choices indicate Ref. no. and type separated by comma)*.

The Principal Investigator is the lead scientist for a particular well-defined research project. He/she is the person who has conceived the investigation and the person who takes direct responsibility for completion of a funded project, directing the research and reporting directly to the funding agency. He/she must be an employee of the Institute requesting the funding.

IMPORTANT NOTE: The details requested for the Principal Investigator are the same already provided for the preliminary registration process. They have been automatically included in this section and are not editable.

In the sections below, please indicate your educational background, as well as your current and previous employment. Please note that there is not a section where to upload your CV therefore the below information is important for the referees.

Image: Section Degree obtained Year Field of study Institute & location Degree obtained Year Field of study	Institute & location * Degree obtained * Year * Field of study * Institute & location Degree obtained Year Field of study Institute & location Degree obtained Year Field of study Institute & location Degree obtained Year Field of study Institute & location Degree obtained Year Field of study Institute & location Degree obtained Year Field of study Institute & location Degree obtained Year Field of study Institute & location Degree obtained Year Field of study Institute & location Degree obtained Year Field of study Institute & location Degree obtained Year Field of study Institute & location Degree obtained Year Field of study Institute & previous employment Institute & Normal ÷ Normal ÷ A ÷ I_X Institute & Instite & Institute & Institute & Institute & Inst				
Institute & location Degree obtained Year Field of study Institute & location Degree obtained Year Field of study Institute & location Degree obtained Year Field of study Institute & location Degree obtained Year Field of study Institute & location Degree obtained Year Field of study	Institute & location Degree obtained Year Field of study Institute & location Degree obtained Year Field of study Institute & location Degree obtained Year Field of study Institute & location Degree obtained Year Field of study Institute & location Degree obtained Year Field of study Institute & location Degree obtained Year Field of study Institute & location Degree obtained Year Field of study Institute & location Degree obtained Year Field of study Institute & location Degree obtained Year Field of study Institute & location Degree obtained Year Field of study Institute & location Degree obtained Year Field of study Institute & location Institute & location Year Field of study	ucation			
Institute & location Degree obtained Year Field of study Institute & location Degree obtained Year Field of study	Institute & location Degree obtained Year Field of study Institute & location Degree obtained Year Field of study Institute & location Degree obtained Year Field of study Institute & location Degree obtained Year Field of study Institute & location Degree obtained Year Field of study Institute & previous employment Image: Study = T_x Image: Study = T_x	nstitute & location *	Degree obtained *	Year *	Field of study *
Institute & location Degree obtained Year Field of study	Institute & location Degree obtained Year Field of study rrent & previous employment B $I \ U \otimes H_1 \ H_2 \ \equiv \ \equiv \ E \ \cdot \ Normal \ \Leftrightarrow \ Normal \ \Leftrightarrow \ A \ \equiv \ T_X$	nstitute & location	Degree obtained	Year	Field of study
Institute & location Degree obtained Vear Field of study Institute & previous employment	nstitute & location Degree obtained Year Field of study urrent & previous employment B I U ⊕ H1 H2 ⊨ ≔ 프 프 •¶ Normal ÷ Normal ÷ ▲ = I _x				
urrent & previous employment	urrent & previous employment	Institute & location	Degree obtained	Year	Field of study
	B I U S H₁ H₂ Ἐ Ἐ ⊨ F Normal ÷ Normal ÷ Ă ≞ ℤ _x	Institute & location	Degree obtained	Year	Field of study
	Insert text here		Ξ ΞΞ Ϝ► ͱ¶ Normal ≑	Normal 🗢 📥 🚍 🏹	

In the sections below, please indicate the grants awarded and the publications.

3	I	U	S	Hı	H2 🗄	≣	<u>e</u>	•	۰¶	Normal	\$	Normal	\$	<u>A</u>	≞	<i>T</i> _×		
lea	ase p	provi	de this	inform	ation for th	e last 5	years	only										
fie	eld i	is rec	quired															
			quired															
lic	atio	ons		cluding	peer-review	ed rese	arch p	apers, boo	oks and p	patents. HIG	HLIGHT	f those that a	re direct	tly releva	ant to th	application		
lic: ch (atio publi	ons licatio	n list, ir															
lic: ch p	atio publi	ons	n list, ir	icluding H1		red rese				oatents. HIG Normal	HLIGHT \$	f those that an Normal	re direct	tly releva	ant to th	application $I_{\mathbf{x}}$		
olic: ch p 3	atio publi I	ons licatio U	n list, ir S	Hı	H₂ ₃Ξ	≡	<u>-</u>		۹	Normal	ŧ	Normal	\$	<u>A</u>	÷		n	
lic: ch p 3	atio publi I	ons licatio U	n list, ir S	Hı	H₂ ₃Ξ	≡	<u>-</u>		۹	Normal	ŧ	Normal	\$	<u>A</u>	÷	Σ×	n	
lic: ch p 3	atio publi I	ons licatio U	n list, ir S	Hı	H₂ ₃Ξ	≡	<u>-</u>		۹	Normal	ŧ	Normal	\$	<u>A</u>	÷	Σ×	n	
lic: ch p 3	atio publi I	ons licatio U	n list, ir S	Hı	H₂ ₃Ξ	≡	<u>-</u>		۹	Normal	ŧ	Normal	\$	<u>A</u>	÷	Σ×	n	
lic: ch p 3	atio publi I	ons licatio U	n list, ir S	Hı	H₂ ₃Ξ	≡	<u>-</u>		۹	Normal	ŧ	Normal	\$	<u>A</u>	÷	Σ×	ŋ	
lic: ch p 3	atio publi I	ons licatio U	n list, ir S	Hı	H₂ ₃Ξ	≡	<u>-</u>		۹	Normal	ŧ	Normal	\$	<u>A</u>	÷	Σ×	n	
olic: ch p 3	atio publi I	ons licatio U	n list, ir S	Hı	H₂ ₃Ξ	≡	<u>-</u>		۹	Normal	ŧ	Normal	\$	<u>A</u>	÷	Σ×	7	

Section 4 – Institution

CRP Submission

stitution			
	he administration of the ICCER grant i	n coco of owned	
	he administration of the ICGEB grant i and overhead expenses of the Institu		with the ICGEB funds.
titute name (for contract)*			
pecify the full name *			
titute full address (for contract)*			
pecify the full address of the Institute			
			h.
Felephone*	Fax	E-mai	il*
This field is required		Plear	se enter a valida email address
egal representative			
ndicate name, surname and e-mail address o	f the legal officer who will be in charge of signi	ig and executing the ICGEB a	greement
egal representative name and surname*	Leç	al representative e-mail addre	ess*
This field is required	Р	ease enter a valid email address.	
rson of the Institution responsible f	or implementation and financial man	agement	
	nail address of the person responsible for finar		:B grant
ponsibile name and surname*	Respo	nsible e-mail address*	
]	
his field is required sponsible official position*	Pleas	e enter a valid email address.	
nis field is required			
ministrative contact (if applicable)			
icate the name, surname and e-mail address	of the administrative person who needs to be in	cluded in all e-mail correspor	ndence related to the ICGEB grant (if applicable
ninistrative contact name and surname	Admir	iistrative contact e-mail addre	255
	confirmation by the Institute", which is mandate Institution for her/his signature. The signed for		and Download
ether with all the other required attachments	once you have completed the emplication		

Please pay particular attention to this section and provide all the requested data. We strongly advise you to verify with your Administration the correct contact details and related information to be indicated.

ICGEB will use the information provided in this section for all the official documents relevant to your application, including the "**Confirmation by the Institute**".

Please note that you need to download the "Confirmation by the Institute" form manually right after completing section 4 "Institution" by clicking on the green button **Download** and send it to the Legal Representative of your University/Institution for her/his signature.

The signed form will have to be uploaded in the attachment section together with all the other required documents once you have completed the application.

Please note that the "**Confirmation by the Institute**" form is a mandatory document certifying that you are an employee of the Institute/University/Research Center for which a research grant is requested, and that you as Principal Investigator are authorised to request the funds necessary to carry out the proposed research.

IMPORTANT NOTE: Please note that normal administrative and overhead expenses of the Institution cannot be covered with the ICGEB funds.

Section 5 – Project

Submission	
🖉 Preliminary — 🖉 Type — 🏈 P.I. — 🏈	Institu
Project	
Project title	
Project title *	
Test 1	
s this a resubmission of a previous application submitted to ICGEB? (hat a proposal can only be re-submitted once) f yes, you will be requested to attach a pdf file explaining the changes to the origin Resubmission *	If yes, you will be requested to attach relevant information
Please select yes or no. Project summary (max 150 words)* B I U O H1 H2 I I I I I Norm	mal ≎ Normal ≎ <u>A</u> <u>=</u> <i>I</i> _×
Provide a layman's summary of your research proposal, to be understoo Explain the context of the research, its aims and objectives, including the In case of award this section will be published on the ICGEB	e potential future applications/benefits in no more than 150 words.

Resubmission: This field applies only to endorsed applications that have been rejected by ICGEB during the Triage or peer-review phase and on the basis of the scientific evaluation.

Resubmissions are expected to be substantially improved and to address extensively the reviewers' concerns. Such proposals must attach a pdf file (in section 10 "Attachments" at the end of the application process) clearly explaining the changes made to the current proposal compared to the old application.

Applications not endorsed by the Liaison Officers in previous call(s) can be resubmitted and, if endorsed, will be evaluated as a first submission by ICGEB.

IMPORTANT NOTE: a proposal if endorsed by the Liaison Officer can only be re-submitted once.

Ethical approval: please indicate whether your research will require ethical approval (this will depend on your national law). You do not need to have a prior approval by the Ethical Committee to apply, it is sufficient to indicate whether this authorization would be needed and provide some details (time to be obtained, etc.). Documentation not in English is accepted.

If your proposal is a resubmission and/or will need "Ethical approval" please select "**Yes**". You will be requested to upload the relevant information at the end of the application process, in section 10 "Attachments". **IMPORTANT NOTE:** This operation will be possible only after you have completed all the previous fields/sections and confirmed your submission by clicking the green button **Data completed**. At this point, you will be automatically directed to the "Attachments" section where you will be requested to upload the necessary documents relevant to "Resubmission" and "Ethical approval".

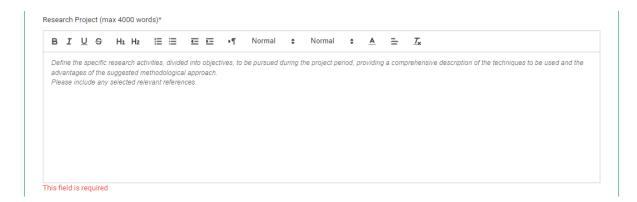
For some sections there is a maximum number of words allowed:

- Project summary: 150
- Abstract: 500
- Introduction: 1000 + 3 images
- Research Project: 4,000
- Time schedule: 250
- Potential for training of young scientists & collaborations: 300
- Facilities available in the Investigating Team's laboratory: 400
- Feasibility: 700

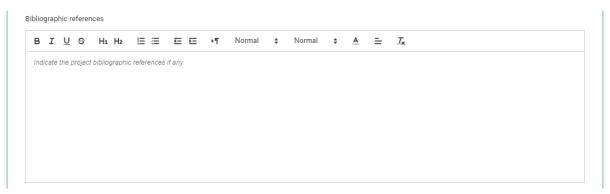
a scientific summary of your research proposal	
s required	
n (max 1000 words.You have the possibility of including 3 figures relevant to your preliminary data, if applicable)*	
U 😌 Hit Hiz 🗄 🗄 🖅 🕶 📲 Normal 💠 Normal 💠 📥 🛨 🛴 🗞 🖼	
a concise background to the project, highlighting the question(s)/hypotheses to be addressed	

This field is required

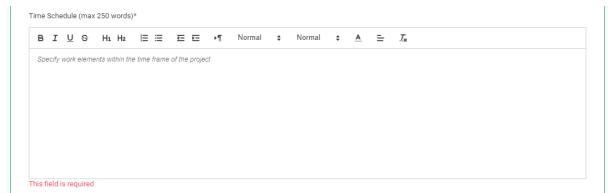
Please note that you are allowed to add up to three images in the section "Introduction".



In the section "**Research Project**" please provide details on the specific research activities, divided into objectives, to be pursued during the project period. Provide a comprehensive description of the techniques to be used and the advantages of the suggested methodological approach. This section should be structured in a clear and logical manner, with clearly defined aims and milestones expected during the period of the project.



In the section "**Bibliographic references**" please provide details on the references (if any) relevant to the proposed research project.



In the section "**Time Schedule**" please detail the work packages and related sub-activities within the time frame of the research proposal. Please be clear and concise as this information will allow the referees to assess if the proposed project can be achieved within the total period requested for your project.

							Normal	\$	Horman	*	A	Ē	<u>T</u> _x
trainin	a of voi	ına scier	ntists a	nd anv	travels	are forese	en .						
		-						er labo	ratories and	upload	copies	of any c	confirmation letters from collaborators in the section
	ino pou		00//00	or action in		022 grou	20 4/14/01 00/1			0,0000	000100	or any c	
moleti	na this :	section n	ead th	e notes	provide	d in the ar	nlication quid	elines					
nproti	ig uno i	0000000000000	000 000		promao	a mano ap	priodition gaid	0///10/0.					
	dicate ents".	dicate the pote ents".	dicate the potential for ents".	dicate the potential for collab ents".	dicate the potential for collaboration ents".	dicate the potential for collaborations with IC ents".	dicate the potential for collaborations with ICGEB grou ents".	ents".	ticate the potential for collaborations with ICGEB groups and/or other labo ints".	dicate the potential for collaborations with ICGEB groups and/or other laboratories and	ticate the potential for collaborations with ICGEB groups and/or other laboratories and upload ints".	ticate the potential for collaborations with ICGEB groups and/or other laboratories and upload copies ints".	ticate the potential for collaborations with ICGEB groups and/or other laboratories and upload copies of any o ints".

In the section "**Potential for training of young scientists & collaborations**" please provide details on the training component of your project (i.e., trainees involved, their position in your lab and their role/assigned task in the research project), as well as details on the participation/contribution of the collaborators (i.e., their role and tasks within the project).

Please note that international collaboration is an essential feature of all ICGEB grants and must be fully integrated into the project. All proposals must have international collaboration where the role of the collaborating laboratory is clearly defined and well integrated into the whole project. This should not be a simple exchange of reagents or expertise, but reflect a full collaborative commitment to the implementation of the project.

Full details have to be provided on the role of each collaborator and his/her contribution in the research project. A letter of confirmation is to be provided for each collaborator. The letter should be sent on official headed paper and signed. Signatures/approval from the collaborator's Home Institute are not required.

IMPORTANT NOTE: The letters of collaboration must be uploaded at the end of the application. This operation will be possible only after you have completed all the previous fields/sections and confirmed your submission by clicking the green button **Data completed**. At this point, you will be automatically directed to the "**Attachments**" section where you will be requested to upload the necessary letters.

5	I	<u>U</u>	9	H	1 H2	1 I I I	≣	4-	1	۳.	Normal	\$	Normal	\$	<u>A</u>	÷	<u>T</u> _x
ro	vide a	a det	ailed i	ist of	the in	frastruc	ture an	d equij	oment th	at are	available a	nd nec	essary for th	e propo	sal res	earch	
fi	eld is	s rec	uired														
			juired x 700		ds)*												
sik	oility	(ma	x 700	word		I		E	E	•¶	Normal	\$	Normal	÷	A	1	<i>Τ</i> _x
sik J	I I	(ma ⊻	x 700 S	word H1	1 H2											1	Σ _x
sit	I I	(ma ⊻	x 700 S	word H1	1 H2								Normal			ī	Σ _x
sit	I I	(ma ⊻	x 700 S	word H1	1 H2											1]1	Σ _x
sit	I I	(ma ⊻	x 700 S	word H1	1 H2											ī	Σ _x
sit	I I	(ma ⊻	x 700 S	word H1	1 H2											÷	Σ _x
sit	I I	(ma ⊻	x 700 S	word H1	1 H2											ī	Σ _x
sit 3	J	(ma ⊻	x 700 S	word H1	1 H2											11	Σ _x
sit 3	J	(ma ⊻	x 700 S	word H1	1 H2											11	Σ _x

In the section "Facilities available in the Investigating Team's laboratory" please indicate all the facilities available in your Institute/University or those made available by your collaborator(s). Please provide detailed information on your expertise as Principal Investigator as well as on the assembled team who will carry out the proposed research project.

In the section "**Feasibility**" please provide details on the expertise and contribution of the Principal Investigator and on each member of the assembled team (including the collaborators) that are relevant for performing the proposed research.

Section 6 – Budget

CRP Submission										
🖉 Preliminary 🧼 🏹 Type 👘 🖉 P.I.	🔗 Institu	Project — 6 Budg	get — 🔗 Refere	8 C.o.I. — 9 Confirm						
Budget										
Financial Contribution requested from ICGEB	cial Contribution requested from ICGEB									
All figures to be indicated in Euro Please read carefully the Budget Guidelines and provide	annual breakdowns, in Euro,	of the requested funds, toge	ther with a brief description	of the foreseen expenditures						
	1st year	2nd year	3rd year	Total budget per category						
Equipment must not exceed 30% of the total grant requested/awarded <u>Guidelines</u>	0	0	0	0						
Consumables <u>Guidelines</u>	0	0	0	0						
Training <u>Guidelines</u>	0	0	0	0						
Travel must not exceed 10% of the total grant requested <u>Guidelines</u>	0	0	0	0						
Literature must not exceed 5% of the total grant requested <u>Guidelines</u>	0	0	0	0						
Sub-total	0	0	0							
	U	U	U							
TOTAL CONTRIBUTION REQUESTED FROM IC			0							

In the "**Budget**" section please indicate the expenditures, divided into 5 individual categories, foreseen for your project. Please note that for some budget categories there is limit (indicated in percentage) on the total amount that can be allocated under each of them.

Please remember that the maximum annual contribution you can request from ICGEB is Euro 25,000 (maximum Euro 75,000 for a 3-year research proposal).

For each budget category you need to indicate the amount to be allocated under each of the annual instalments. As soon as you enter the amount, a box will be displayed to be filled in with the description of the relevant expenses.

IMPORTANT NOTE: Funds can be requested for maximum 3 years, in line with the duration of the proposed project. Shorter periods are also accepted: 1 year or 2 years, but no half year.

Detailed guidelines on the budget can be found in our guidelines available at the following link: <u>https://www.icgeb.org/activities/grants</u>.

Section 7 – Referees

ዖ Preliminary —	— 🔗 Type — 🔗 F	21. — 🔗 Institu—	– 🔗 Project — 🔗 Budget — 🠬	Refer 8 C.o.I 9 Confi						
Referees										
Provide the name and full coordinates of a maximum of 3 referees who would be willing to review your proposal. Reviewers should not be nominated from research organizations connected to the proposal or where possible conflict of interest may arise. Please note that the ICGEB will have the sole responsibility in deciding whether or not a proposal will be submitted for evaluation to the referee(s) listed below.										
Title ref. 1	Name 1	Surname 1	Institute address 1	E-mail 1						
Title ref. 2	Name 2	Surname 2	Institute address 2	E-mail 2						
Title ref. 3	Name 3	Surname 3	Institute address 3	E-mail 3						

This section is not mandatory. Here you can suggest the name of maximum 3 potential referees who would be willing to review your proposal. Reviewers should not be nominated from research organisations connected to the proposal or where possible conflict of interest may arise. Please note that the ICGEB will have the sole responsibility to decide whether or not a proposal will be submitted for evaluation to the referee(s) indicated.

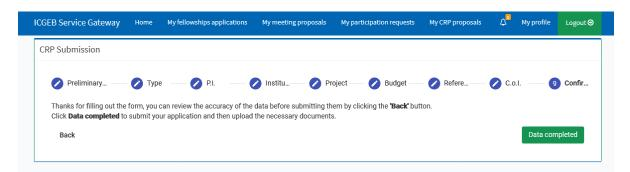
IMPORTANT: Please make sure that the contact details of the referees are valid as the system will send an e-mail to the address you have provided.

Section 8 – Conflict of Interest

ease list any possil	ble conflict of interest				
				le	
ovida the news	d full accordinates of pot-oticla	oforces that you wouldf	ve do not contact, due to possible confli	ate of interest (no more than 2)	
Title ref. 1		eferees that you would prefer v	Institute address 1	E-mail 1	
Fille ref. 1	Name 1	sumame I	Institute address 1	E-mail 1	
Title ref. 2	Name 2	Surname 2	Institute address 2	E-mail 2	
Title ref. 3	Name 3	Surname 3	Institute address 3	E-mail 3	
eedback					
	lecting only one choice, how yo ch Programme (CRP) – ICGEB				

This section is not mandatory. Here you can indicate the name and full coordinates of maximum 3 potential referees that you would prefer we do not contact, due to possible conflicts of interest.

Section 9 – Confirmation



As indicated in the "**Preliminary Information**" you need to complete your proposal before proceeding with the attachments.

After you have completed all the fields in the previous sections (1-8), please confirm your submission by clicking the green button **Data completed**. At this point, you will be automatically directed to the "**Attachments**" section where you will be requested to upload the necessary documents applicable to your application: Confirmation by the Institute, Resubmission, Ethical approval, letters of collaboration.

Section 10 – Attachments

CRP attachments
Please upload the required documents to finalise your proposal. Click the Browse or Choose button (depending on your browser) to select a file and then the Upload button to add it to your proposal. Attachments marked with an asterisk (*) are mandatory, without them your submission will not be considered complete. Missing attachments can be uploaded at any time by accessing the "My CRP proposals" section on top of your screen. Once the mandatory attachments are correctly uploaded, your proposal will be automatically submitted . A notice will appear on the screen to confirm successful submission and you will receive an e-mail notification with a copy of your proposal.
Confirmation by the institute* Please upload the file you received, completed with all the signatures required and saved as PDF. Upload the confirmation by the institute (pdf only) Choose File No file chosen Upload
Letters of collaboration Collaboration is one of the main objectives of the programme and must be fully integrated into the project. Please attach copies of any confirmation letters from your collaborators . Letters of collaboration (pdf only) Choose File No file chosen Upload Back to my CRP grant requests

In this section you can upload the requested documents applicable to your application: Confirmation by the Institute, Resubmission, Ethical approval, letters of collaboration.

IMPORTANT NOTES

- Please remember that you need to download the "Confirmation by the Institute" form manually right after completing section 4 "Institution" by clicking on the green button Download and send it to the Legal Representative of your University/Institution for her/his signature. Please use only this form for this confirmation, do not upload any other document/form as it will not be accepted.
- 2. The system does not foresee the possibility of attaching any other documents than those mandatory.
- 3. Only pdf files are allowed for upload in the attachments section.
- 4. Your proposal and attachments will not be modifiable after the submission.
- 5. If you made a mistake in the submission process please contact support@icgeb.org.

When all the attachments have been correctly uploaded a confirmation will be displayed.

All mandatory attachments correctly uploaded. The submission is now complete.

Please note that you can also upload the attachments at a later stage in the section "**My CRP proposals**", by clicking on the green icon under the "**Attachments**", as shown in the screenshot below. Please note that this button is not enabled if the application is still in status "Partial submission".



ist of your	CRP grants reque	oto						
st of your	CRP grants reque	ests						
-	· · · · · ·	• • •	ered in the ICGEB Service Gateway.					
			vise form data button. If you already confirmed co L INFORMATION can be added in the Comments s		Data complete	d" button, the form is no	longer modifiable	2.
			atory documents required to complete your reque your screen to confirm successful submission and					will
Candida	ates are responsible fo		of their application and all the related document	2 C C C C C C C C C C C C C C C C C C C				
0	date for submission. a new request click th	e button New applicati	on.					
ICGEB No.	Submission date	Project title	Status of request	Revise form	Attachments	Atachments download	Comments	
ICGEB NO.	Submission date	Project title	status of request	data	Attachments	Atachments download	Comments	
		Test 1	Partial submission	1	•	•	•	
	05/01/2023	Test 2	Application not approved at Triage	٩	2	*	 Image: A set of the set of the	
	18/10/2022	Test 3	Application NOT endorsed by LO	٩	2	±	 Image: A set of the set of the	
	27/01/2022	Test 4	Requested	٩	2	*	 Image: A set of the set of the	
	27/01/2022	Test 5	Requested	٩	2	*	 Image: A set of the set of the	
				Items per pag	e: 10 👻	1 - 5 of 5 🛛 🕹	$\langle \rangle \rangle$	

Your application can be in status:

- **Partial submission** = if you still have to complete the information of your application and click on "Data completed".
- **Documentation incomplete** = if the mandatory attachments are still missing.
- Requested = after uploading all the necessary attachments, the status of your request will pass from "Documentation incomplete" to "Requested", and you will receive an automatic notification from <u>notifications@icgeb.org</u> including a PDF file with full details of your proposal.
- Application endorsed by LO = if your application has been endorsed by the ICGEB
 Liaison Officer of your Country.
- Application NOT endorsed by LO = if your application has NOT been endorsed by the ICGEB Liaison Officer of your Country.
- **Application not approved at Triage** = if your application has NOT been approved during the Triage phase.

- Application under peer review = if your application has been approved during the Triage phase and is under peer review.
- **Awarded** = if your application has been approved after the peer review.
- **Rejected** = if your application has NOT been approved after the peer review.

You can also download the PDF file of your application, as well as all the other attachments, by clicking on the green icon under the "**Attachments download**" column.

There is also an extra section for eventual additional comments from the applicant – please see the last column "**Comments**". In this field (maximum 300 words) the applicant can add information on his/her proposal not already indicated in the application but which may be useful for the assessment/evaluation. Please note that this is the only section in the online proposal that can be modified by the applicant once the proposal has been completed and submitted.

P	Proposal additional comments																				
A	Applicant's additional comments to the original proposal (max. 300 words)																				
	в	I	U	S	Hı	Hz	ŧ	≣	<u> </u>	F	۰۳	Normal	\$	Normal	\$ <u>A</u>	≞	\underline{T}_{x}				
	En	ter h	ere al	i othe	r com	ments y	rou de	em to	be ne	cessarj	/ for you	ur proposal.									
Ľ																				Submit comn	ients
																				Subline com	icito -
		Ba	ck to	my CF	RP gra	nt requ	ests														